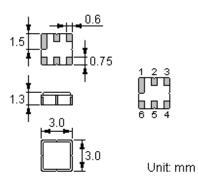



Features

- Low-loss RF filter for TDSCDMA mobile systems
- Low amplitude ripple
- No matching network required for operation at 50Ω
- Ceramic package for Surface Mounted Technology (SMT)
- Lead-free production and **RoHS** compliant

Package Dimensions

Ceramic Package: DCC6C





Pin Configuration

2	Input
5	Output
1, 3, 4, 6	Ground

Marking

Ì	Top View, Laser Marking						
ł	"ND":	Manufacturer's mark	" F ":	SAW filter			
	" 9140 ":	Part number	""	Terminal 1			
" ★ ": Lot number (The code shown below varies in a 4-ye							

Code	1	2	3	4	5	6	7	8	9	10	11	12
2009	Α	В	С	D	Е	F	G	Н	J	K	L	М
2010	Ν	Р	Q	R	S	Т	U	V	W	Х	Y	Z
2011	а	b	С	d	е	f	g	h	i	j	k	m
2012	n	р	q	r	S	t	u	v	w	х	у	z

Maximum Ratings

NDF* 9140

Rating	Value	Unit	
Input Power Level	Р	10	dBm
DC Voltage	V _{DC}	12	V
Operating Temperature Range		-40 ~ +85	°C
Storage Temperature Range	T _{stg}	-40 ~ +85	°C
ESD Voltage (HB)	V_{ESD}	150	V



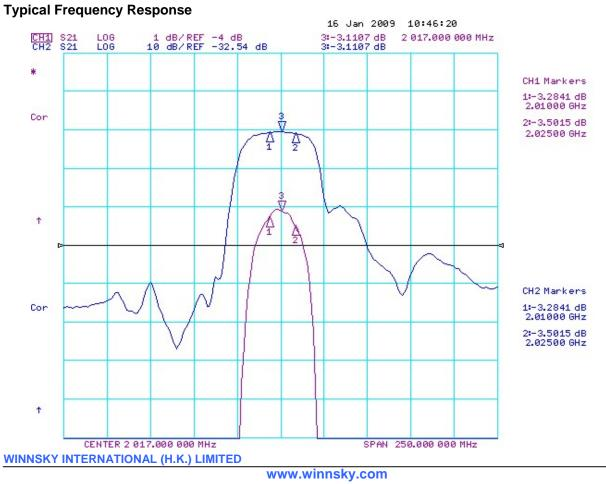
Electrical Characteristics

Item		Minimum	Typical	Maximum	Unit
Center Frequency	f _C		2017.50		MHz
Insertion Loss	IL				
2010.00 2025.00 MHz			3.4 *(4.2*)	dB
Absolute Attenuation	α				
1700.00 1785.00 MHz		40	48		dB
1800.00 1860.00 MHz		45	48		dB
1920.00 1980.00 MHz		30	40		dB
2045.00 2070.00 MHz		6 *)	20 *(dB
2070.00 2085.00 MHz		15	30		dB
2170.00 4000.00 MHz		30	45		dB
Amplitude Ripple (p-p) 2010.00 2025.00 MHz	Δα		0.5 *(1.2 *)	dB
Group delay ripple 2010.00 2025.00 MHz			10	30	ns
Input VSWR					
2010.002025.00 MHz			1.5: 1	1.8: 1*)	
Output VSWR					
2010.00 2025.00 MHz			1.5: 1	1.8: 1 *)	
Input / Output Impedance (Nominal)		50		Ω	

*(: Normal temperature 25° C *) : -40° C ~ + 85° C

B RoHS Compliant

① Electrostatic Sensitive Device





Stability Characteristics

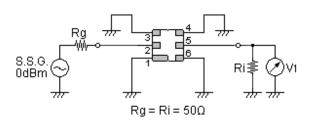
	Test item	Condition of test				
1	Mechanical shock	(a) Drops: 3 times on concrete floor (b) Height: 1.0 m				
2	Vibration resistance	(a) Frequency of vibration: 10~55Hz (c) Directions: X,Y and Z	(b) Amplitude: 1.5 mm (d) Duration: 2 hours			
3	Moisture resistance	(a) Condition: 40°C, 90~95% R.H. (c) Wait 4 hours before measurement	(b) Duration: 96 hours			
4	Climatic sequence		for 24 hours, 90~95% R.H. for 24 hours, 90~95% R.H.			
5	High temperature exposure	(a) Temperature: 70°C (c) Wait 4 hours before measurement	(b) Duration: 250 hours			
6	Thermal impact	(a) +70°C for 30 minutes \Rightarrow -25°C for 30 mi (b) Wait 4 hours before measurement	nutes repeated 3 times			

Requirements: The SAW filer shall remain within the electrical specifications after tests.

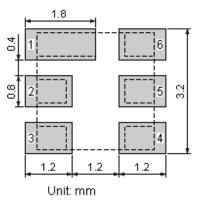
Remarks

- SAW devices should not be used in any type of fluid such as water, oil, organic solvent, etc.
- Be certain not to apply voltage exceeding the rated voltage of components.
- Do not operate outside the recommended operating temperature range of components.
- Sudden change of temperature shall be avoided, deterioration of the characteristics can occur.
- Be careful of soldering temperature and duration of components when soldering.
- Do not place soldering iron on the body of components.
- Be careful not to subject the terminals or leads of components to excessive force.
- SAW devices are electrostatic sensitive. Please avoid static voltage during operation and storage.
- Ultrasonic cleaning shall be avoided. Ultrasonic vibration may cause destruction of components.

Test Circuit



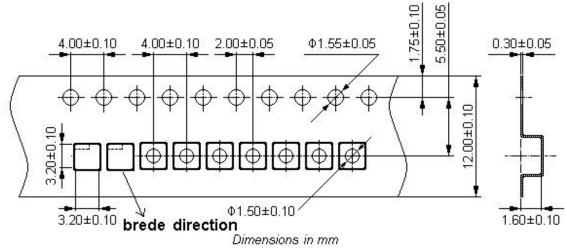
Recommended Land Pattern



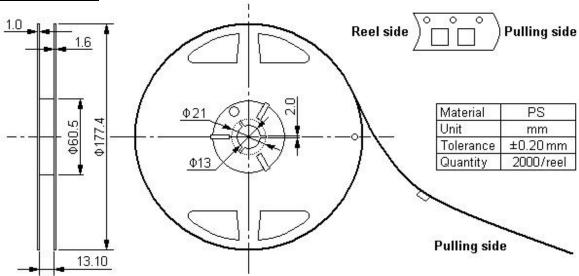


Packing Information

Carrier Tape



Reel Dimensions

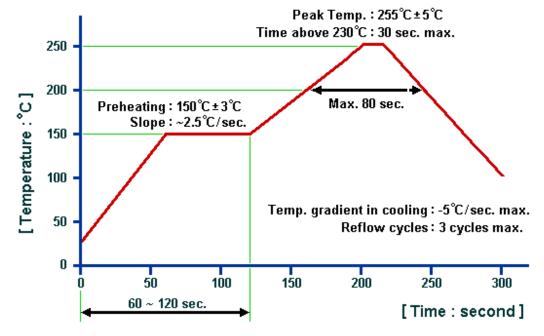


Outer Packing

Туре	Quantity	Dimension	Description	Weight	
Carton Box I	10000	190×190×95	anti-static plastic bag & carton box 1 reel / bag	0.85	
Carton Box II	20000	190×190×190	5 bags / box (10000 pcs) 10 bags / box (20000 pcs)	1.80	
Unit: mm					



Recommended Soldering Profile



© NEDI 2009. All Rights Reserved.

- 1. The specifications of this device are subject to change or obsolescence without notice.
- 2. Typically, equipment utilizing this device requires emissions testing and government approval, which is the responsibility of the equipment manufacturer.
- 3. Our liability is only assumed for the Surface Acoustic Wave (SAW) component(s) per se, not for applications, processes and circuits implemented within components or assemblies.
- 4. For questions on technology, prices and delivery, please contact our sales offices or e-mail winnsky@winnsky.com

WINNSKY INTERNATIONAL (H.K.) LIMITED